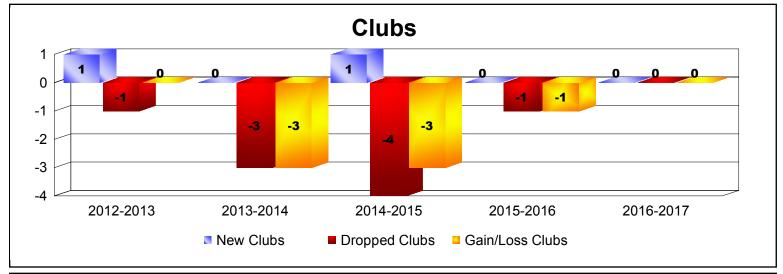
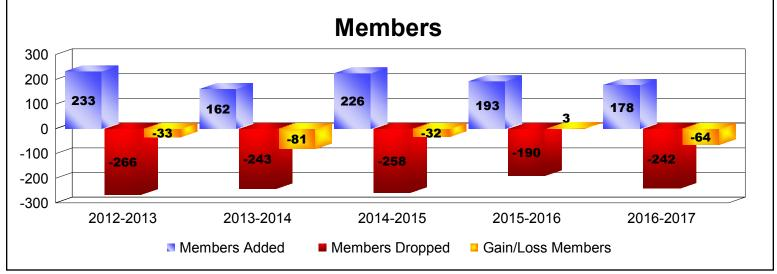
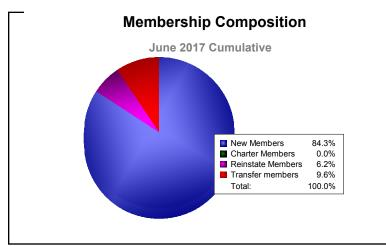
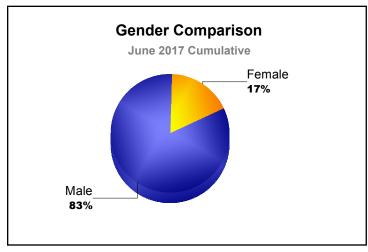
District 103CS As of June 2017 Cumulative

Year	New Clubs	Dropped Clubs	Gain/ Loss Clubs	New Members	Charter Members	Reinstate Members	Transfer Members	Total Member Added	Total Members Dropped	Gain/ Loss Members
2012-2013	1	-1	0	180	20	5	28	233	-266	-33
2013-2014	0	-3	-3	142	0	1	19	162	-243	-81
2014-2015	1	-4	-3	156	20	3	47	226	-258	-32
2015-2016	0	-1	-1	169	0	6	18	193	-190	3
2016-2017	0	0	0	150	0	11	17	178	-242	-64
Average	0	-2	-1	159	8	5	26	198	-240	-41









MBR0065 Page 1 of 1 7/21/2017 12:49:19PM